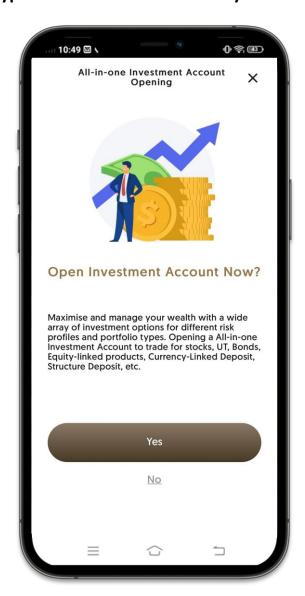
You can now open an All-in-one Investment Account via your mobile. In just 5 simple steps, Investment Account, Currency-linked Deposit Account and Structured Deposit Account will be opened in one go. You then can perform different types of investment whenever you want!



Before you start opening an All-in-one Investment Account, make sure you:

- ✓ Have a valid mobile number under the bank record
- ✓ Haven't Opened Investment Account, Currency-Linked Account and/or Structured Deposit Account before
- ✓ A non-U.S. citizen or other U.S. person



Start application

1 Login Mobile Banking

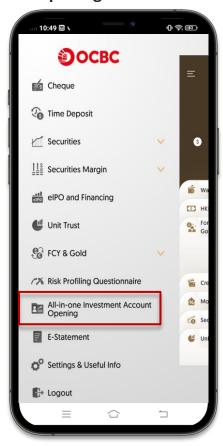
- For now, and beyond.
 OCBC Hong Kong

 Apply Premier Banking Market Info

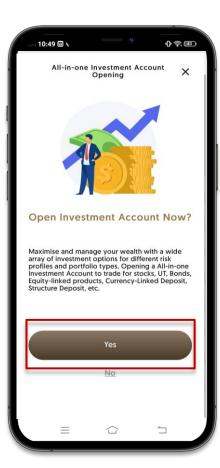
 News & Promo Apply eBanking More

 Log in to OCBC Hong Kong

 Scheduled maintenance: To improve our service quality, we
- 2 Click "All-in-one Investment Account Opening"



3 Tap "Yes" to start

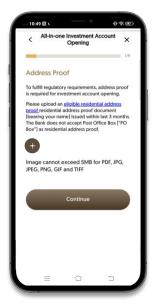




Confirm information & choose settlement account

Review and confirm your personal particulars



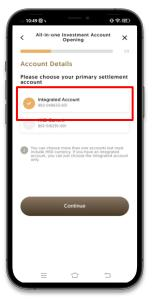


Hint

You will be required to provide residential address proof for investment account opening if you do not have address proof record at our Bank.

Review and confirm your account details and choose a primary settlement account





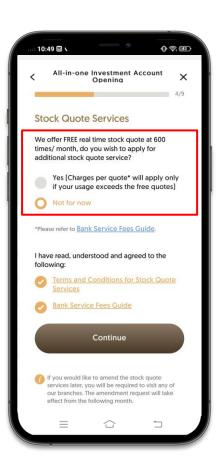
Hint

Choose Integrated Account as primary settlement account, the system will settle directly from the relevant foreign currency account when performing transactions in foreign currencies. You can save cost on exchange rates.

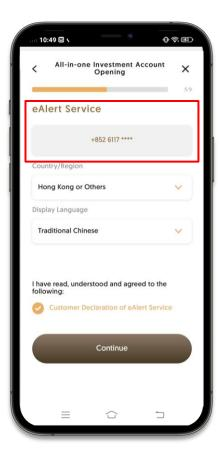


Choose service options

1 Choose Stock Quote Service options



2 Choose eAlert Service options

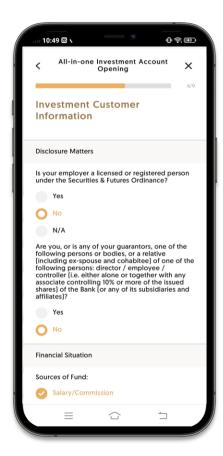


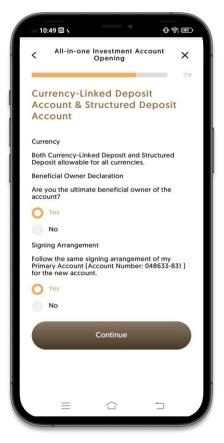




Complete questionnaire

Complete a short questionnaire

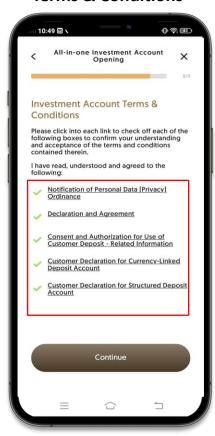




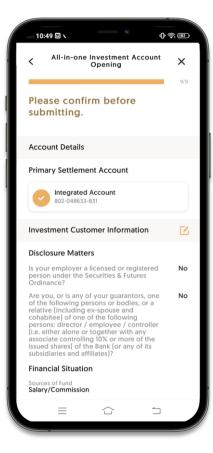


Confirm application

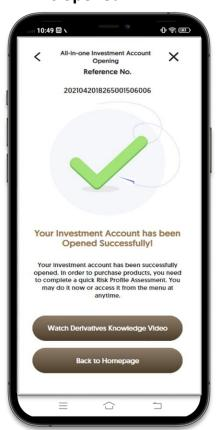
Read and agree
Investment Account
Terms & Conditions



Review and confirm your application



All-in-one investment account is opened



Experience speedy All-in-One Investment Account Opening now